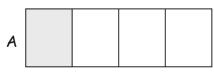
Name	Date	


1. Label the shaded part of each picture as one half of the shape or one quarter of the shape.



Which picture has been cut into more equal parts? ____

Which picture has larger equal parts? ____

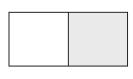
b.



Which picture has smaller equal parts? ____

2. Write whether the shaded part of each shape is a half or a quarter.

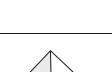
a.



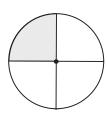


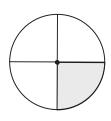


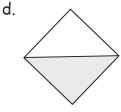


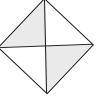


C.









3. Color part of the shape to match its label. Circle the phrase that would make the statement true.

a. One quarter of the square one half of the square. is larger than is smaller than is the same size as 0 0

